

MCI INFORMATION SHEET 21
MCI MYRIAS LINE LOG SOFTWARE

Do you know why your filling line can't run any faster?

MCI Myrias Line Log software monitors production line throughput and utilization, and records reasons for lost time

MCI Myrias Line Log software automatically monitors the count of product through your filling line, charting progress against the requirements of the production plan. And when the line stops — or if you prefer, when it restarts after a stoppage — your Operator can quickly record the reason for lost production from a list of standard texts, pre-configured by you.

MCI Myrias colour graphic reports display valuable information about production progress against plan, line efficiency and utilisation. They also analyse the reasons for stoppages, telling you where to concentrate your efforts to turn wasteful downtime into profitable production.

- ◆ Runs on standard **MCI Myrias** system with input from terminals, checkweighers, PLCs etc.
- Manager-edited texts lists for stoppage and downtime reasons.
- ♦ Up to 100 editable texts per production Line.
- Line performance can be logged against Product, Batch, Operator, Customer etc.
- Full accountability and traceability data for every recorded stoppage.
- ♦ Colour bar graphs for performance indicators.



MCI Myrias software has been proved in over 15 years of practical application throughout British Industry. Installations in food, drink, chemicals and engineering plants have helped to reduce production costs, improve quality and provide records for regulatory requirements.

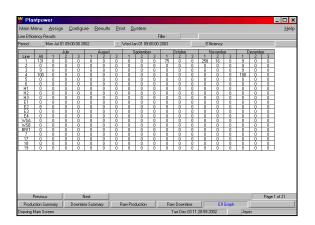
Optional additional MCI Myrias software modules include:

MCI Myrias Quantity Module for statistical control of filling process
MCI Myrias Date Code Module for verifying Best Before and other life-expiry
codes

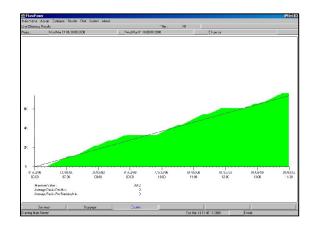
MCI Myrias Component Code Module for checking container and packaging
components

SCREEN DISPLAYS AND PRINTED REPORTS

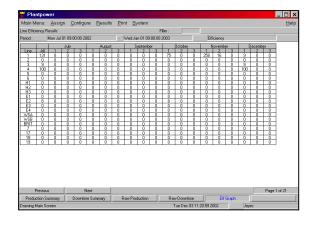
- Quick and easy access to recorded information
- Clear progress chart of achieved throughput against production plan with throughput rate
- Stoppage reasons shown on time-based bar chart



- Reports can be filtered by timeframe, Product, Line, Operator, Batch etc.
- Print-out of screen displays and report tables
- ♦ Bespoke reports as required



- Free-field, User-editable downtime reason descriptions
- ♦ List of most frequent downtime reasons with statistical summary
- ◆ Timestamped, Operator-identified records of stoppages



MCI Myrias Line Log software is just one module in a suite covering many aspects of manufacture. In total, over thirty integrated software modules are available to record, control and report on every aspect of procurement, planning, production and despatch. MCI Myrias has a record of reducing manufacturing costs in almost every field of application.

If you would like to find out more, see a demonstration or discuss your own requirement, please phone us on 01252 722 399, email us at sales@mcisystems.co.uk or visit our website www.mcisystems.co.uk for more information